# SIEMENS



Synco™ living Room Unit

## QAW910

- Wireless room unit
- RF communication based on KNX standard (868 MHz, bidirectional)
- Operation and display of space heating functions
- Acquisition of the room temperature
- Battery-powered by commercially available 1.5 V batteries

Use

- For integration into the Siemens Synco living system
- Selection of room operating mode, timer function and room temperature setpoint readjustment
- Display of space heating function and status messages
- Acquisition of the room temperature in HVAC plant
- Especially suited for:
  - Renovation projects (old buildings, museums, churches, historical buildings, etc.)
  - Difficult wall-mounting situations (sandstone, glass, etc.)
  - Variable floor plans (different décors, other furniture)
  - New houses and buildings

The QAW910 room unit is designed for use with the Siemens Synco living system. For more detailed information about equipment combinations, refer to the Data Sheet covering the central apartment unit (CE1N2707en).

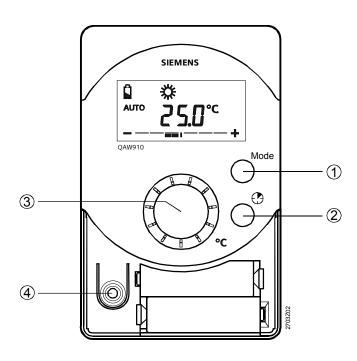
Ordering	
	When ordering, please give quantity, product name and type reference.
Scope of delivery	Each QAW910 is supplied complete with alkaline batteries, fixing material and Mounting Instructions.
Product documentation	
	The Operating and Commissioning Instructions for the QAW910 are contained in the product documentation of the central apartment unit.
Functions	
Main function	The QAW910 is used for the operation and display of basic space heating functions. It also forwards the acquired room temperature to the central apartment unit, either periodically or when changes occur. The room temperature is shown on the display of the QAW910.
Room operating mode	The room operating mode can be switched from Automatic to Manual, and vice versa. The selection is made with the "Mode" button and shown on the display.
Timer function	The timer function is used to activate Comfort mode of the respective room for up to 24 hours. The setting is made with the "Timer" button and shown on the display.
Room temperature setpoint readjustment	The room temperature setpoint can be readjusted with the setting knob. The readjustment made is shown on the display.
Binding	The binding is used by the QAW910 to sign on at the central apartment unit, thus ensuring integration into the RF system. The binding process is triggered via the multifunction button. The RF symbol appears on the display.
Status query	The multifunction button can be used to query the batteries' capacity. It appears on the display. When the batteries are close to exhaustion, their state is constantly displayed.
RF binding test	The multifunction button can be used to trigger a binding test. This test is made to check the radio link to the central apartment unit. The RF symbol appears on the display.
Supply state	The multifunction button can be used to reset the QAW910 to the default state as supplied. Then, the QAW910 must be reintegrated into the system.
Error and maintenance messages	All error and maintenance messages are forwarded to the central apartment unit where they appear on the display.

The following messages are delivered by the QAW910:

Error messages	Maintenance message
Sensor error (failure of room temperature sensor) Communication error (no communication for one hour)	Batteries exhausted (battery life $\leq$ 3 months)

#### **Operating and indicating elements**

#### **Operating elements**

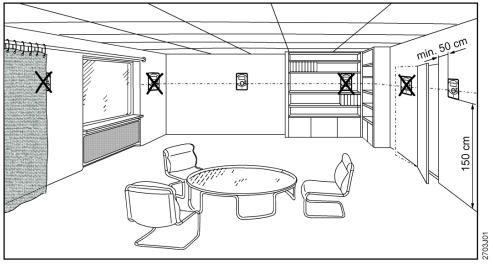


Operating elements	Function		
① "Mode" button	Selection of room operating mode: (Automatic, Manual, Comfort, Precomfort, Economy, and Protection)		
② "Timer" button	Activation and setting of timer function		
③ Setting knob	Room temperature setpoint readjustment. It acts on the Comfort and Precomfort setpoint within a range of -3 to +3 °C		
<ul> <li>Multifunction button (inside the battery compartment)</li> </ul>	Battery state query RF binding test Binding Disconnect device from system Reset to supply state		

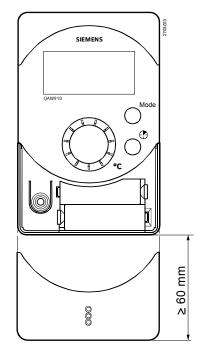
For more detailed information about the functions and operation of the QAW910, refer to the product documentation covering the central apartment unit.

#### Mounting location

The QAW910 must be mounted inside the house or building, on an inner wall about 1.5 m above the floor. To ensure that the QAW910 will acquire the room temperature as accurately as possible, the following conditions must be observed:



- The QAW910 must not be mounted on an outer wall, not in niches, bookshelves, and not behind doors or curtains
- Temperature acquisition must not be adversely affected by direct solar radiation, air drafts, or other heat or refrigeration sources
- The permissible environmental conditions must be observed
- The QAW910 must not be exposed to dripping water
- For notes relating to engineering and mounting RF devices of the Siemens Synco living system, refer to Data Sheet CE1N2708en
- The base of the room unit must be fitted on a flat wall
- Minimum clearance at the bottom should be 60 mm to ensure that the battery compartment is easily accessible



Siemens Building Technologies

Installation		Mounting with the base: The QAW910 can be fitted to most commercially available recessed conduit boxes or directly on the wall.		
	Note	Mount the QAW910 first and then insert the batteries.		
Commissioning		Prior to commissioning, check to ensure that the QAW910 is correctly fitted to the wall and that the batteries are correctly inserted.		
Maintenance / battery change		The QAW910 is maintenance-free. The system indicates when batteries must be replaced. The batteries are located in the battery compartment. Batteries can be changed without removing the sensor from the wall and there is no need for using tools (reversed polarity protection).		
Disposal		In terms of disposal, the QAW910 is classified as electronic scrap conforming to the European Directive 2002/96/EG (WEEE) and must not be disposed of as domestic waste. The relevant national legal regulations must be complied with. The unit must be disposed of through the relevant channels. Local and currently valid legislation must be observed. Exhausted batteries must be disposed of in compliance with environmental regulations.		

Warranty

Application-related technical data are only warranted in connection with the Siemens Synco living system. For equipment combinations, refer to the Data Sheet of the central apartment unit.

When using the QAW910 together with third-party devices, correct functioning must be ensured by the user. In that case, Siemens will assume no responsibility for service and warranty.

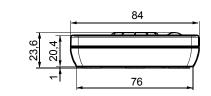
#### **Technical data**

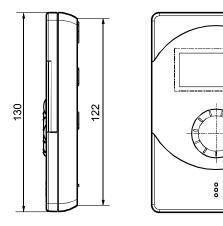
Power supply	Type of battery	2 x alkaline batteries LR6 (AA) 1.5 V		
	Battery life (capacity ≥ 2.5 Ah)	3 years		
RF	Frequency	868 MHz (bidirectional)		
	Range	typically 30 m inside buildings		
	Protocol	KNX RF compatible <b>KNX</b>		
Temperature sensor	Sensing element	NTC 10 kOhm resistor		
	Measuring range	050 °C		
	Time constant	20 minutes		
Display	Туре	segment LCD		
	Resolution	0.1 °C		
Standards	<b>CE</b> conformity to			
	EMC directive	2004/108/EC		
	- Immunity, Emissions	- EN 60730-1		
	Low-voltage directive	2006/95//EC		
	- Electrical safety	- EN 60730-1		
	RTTE Radio & Telecom. Equipment	1999/5/EC		
	Radio communication	- EN 300220-2, EN 301489-1, EN 301489-3		

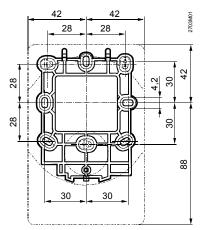
Protection	Safety class	III to EN 60730			
	Housing	IP40 <sup>1)</sup> to EN 60529			
	Degree of pollution	2 to EN 60730			
Environmental	Environmental product declaration	ISO 14001 (Environment)			
compatibility	CE1E2703en provides information on	ISO 9001 (Quality) SN 36350 (Environmentally compatible			
	environmentally compatible product				
	design and assessment (RoHS	products)			
	compliance, composition of substances,	2002/95/EC (RoHS)			
	packaging, environmental benefit and				
	disposal)				
Dimensions		refer to "Dimensions"			
Weight	Unit complete with accessories	0.280 kg			
Housing material		plastic ASA+PC			
Housing color		white NCS S 0502-G			
			ı	1 .	
Environmental		operation	transport	storage	
conditions			EN-60721-3-2		
	Climatic conditions	class 3K5	class 2K3	class 1K3	
	Temperature	0…+50 °C	-25+70 °C	-20+65 °C	
	Humidity	595 % r.h.	<95 % r.h.	595 % r.h.	
	<u></u>	(noncondensing)			
	Mechanical conditions	class 3M2	class 2M2	class 1M2	
	Elevation above sea level	min. 700 hPa, 3000 m above	to max.		
	<sup>1)</sup> Completely mounted				

### Dimensions

### Dimensions in mm







2703M02